

CHECK VALVE TYPE UZZD 20 CARTRIDGE DESIGN

WK 450 348

Size 20

up to 32 MPa

100 dm³/min

04.1999r.

Check valve cartridge are used in hydraulic systems, where free flow in one direction and self-acting closure in the opposite direction are required. These valves can be applied as low-pressure overflow valves for keeping pressure drop at a constant level.

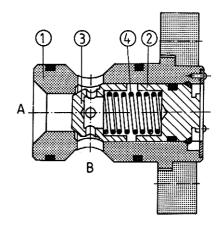
Valves can be installed in any desired position in special seats.

Sealing of interfaces is provided by O-rings which are included.



DESCRIPTION OF OPERATION

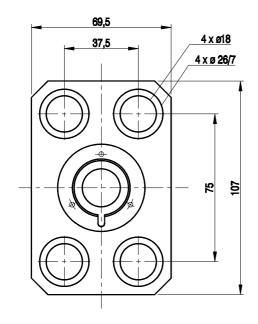
The plug 2 being simultaneously the seat for the spring is mounted in the sleeve 1. The spring pushes the poppet 3 onto the internal edge of the sleeve. If a pressure difference in port A exceeds the cracking pressure determined by the spring, the poppet will move along allowing free flow from port A to B.

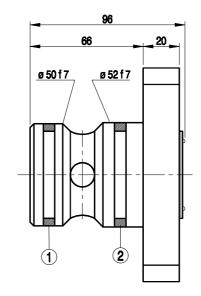


TECHNICAL DATA

Hydraulic fluid	Mineral oil or phosphate ester
Nominal fluid viscosity	37 mm²/s at the temperature of 328 K
Viscosity range	2.8 to 380 mm²/s
Optimum working temperature (fluid in a tank)	313 - 328 K
Fluid temperature range	243 - 343 K
Required fluid filtration	16 μm
Recommended fluid filtration	10 μm
Maximum working pressure	32 MPa
Cracking pressure	0.05; 0.1; 0.15 MPa
Weight	1.8 kg

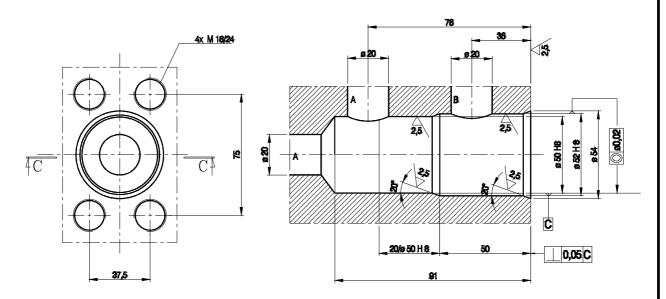
OVERALL DIMENSIONS





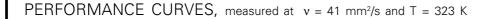
item 1 - o-ring 44.2×3 - 1 piece item 2 - o-ring 48×2 - 1 piece

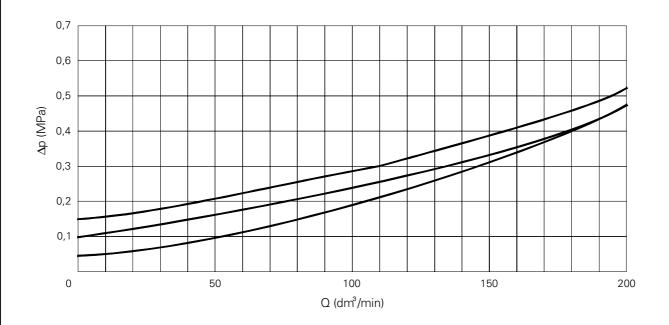
Seat dimensions



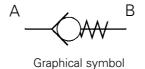
Fitting the valve into the seat by means of 4 bolts M16 \times 30 - 10.9 PN - 74/M - 82302 (DIN 912). Torque for tightening - 50 Nm The bolts are not included with the valve.

WK 450 348 - 2 -



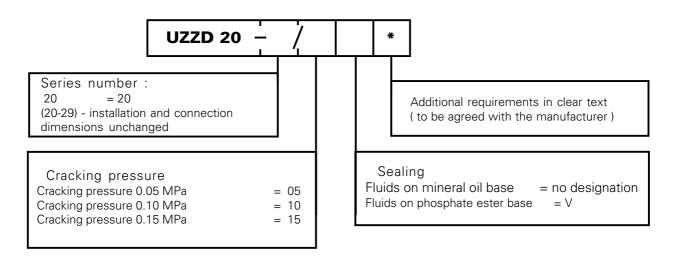


SCHEME



HOW TO ORDER

Orders coded in the way showed below should be forwarded to the manufacturer.



Coding example: UZZD 20 - 20/05

-3- WK 450 348

